

# AC2215/64

## Compact 2-Way Loudspeaker with 1 x 15" LF



## **Key Features:**

- ▶ 60° x 40° Coverage.
- ➤ PT<sup>TM</sup> Progressive Transition<sup>TM</sup>
  Waveguide for good pattern control
  with low distortion.
- ▶ Bi-Amp/Passive Switchable.
- Optional U-Bracket for easy installation (see AE Series Bracket Guide).

## Applications:

- ► Small performing arts facilities
- ► Houses of worship
- ► Theatrical sound design
- ▶ Auditoriums
- ► Sports facilities
- ▶ Themed entertainment venues
- ▶ Delay/fill locations of larger systems

AC2215/64 is a compact 2-way full-range loudspeaker system comprised of one 380 mm (15 in) low frequency driver and one 38 mm (1.5 in) exit/25 mm (1 in) voice-coil compression driver. The PT Progressive Transition waveguide provides 60° by 40° coverage. High-slope passive crossovers minimize band overlap and well-controlled off-axis response enhances arrayability.

The cabinet is fitted with M10 threaded suspension points. Optional U-bracket is available for easy installation.

AC2215/64 is part of JBL's AE Application Engineered Series, a versatile family of loudspeakers for a wide variety of fixed installation applications.



## Specifications:

System:	
Frequency Range <sup>1</sup> (-10 dB):	42 Hz – 19 kHz
Frequency Response <sup>1</sup> (±3 dB):	50 Hz – 17 kHz
Coverage Pattern:	60° x 40°
Directivity Factor (Q):	17.8
Directivity Index (DI):	12.5 dB
Crossover Modes:	Bi-amp/Passive switchable
Passive Crossover Slopes <sup>2</sup> :	4th order (24 dB/oct) Linkwitz-Riley HP & LP, 2.2 kHz
Transducer Power Rating (AES) <sup>3</sup> :	LF: 275 W (1100 W peak), 2 hrs 250 W (1000 W peak), 100 hrs HF: 30 W (120 W peak), 2 hrs
Long-Term System Power Rating (IEC)4:	Passive mode: 250 W (1000 W peak), 100 hrs
Maximum SPL <sup>5</sup> :	Bi-amp mode: I.F: 121 dB-SPL cont avg (127 dB peak) HF: 129 dB-SPL cont avg (135 dB peak) Passive mode: 121 dB-SPL cont avg (127 dB peak)
System Sensitivity <sup>6</sup> (1W @ 1m):	Passive mode: 97 dB SPL
Transducers:	
Low Frequency Driver:	1 x JBL M115-8A 380 mm (15 in) driver with 63 mm (2.5 in) voice coil
Nominal Impedance:	8 ohms
Sensitivity <sup>6</sup> (1W @ 1m, within operational band):	97 dB SPL
High Frequency Driver:	JBL 2412H/MTA, 38 mm (1.5 in) exit compression driver, 25 mm (1 in) voice coil
Nominal Impedance:	8 ohms
Sensitivity (1W @ 1m):	114 dB SPL
Waveguide:	PT-F64HF
Physical:	
Enclosure:	Trapezoidal with 15 degree side angles, 16 mm (5/8 in) exterior grade 11-ply Finnish birch plywood
Suspension Attachment:	15 points (4 top, 4 bottom, 2 each side, 3 rear), M10 threaded hardware
Finish:	Black DuraFlex™ finish. White available upon request.
Grille:	Powder coated 14 gauge perforated steel, with acoustically transparent black foam backing.
Input Connector:	NL4 Neutrik Speakon® and CE-compliant covered barrier strip terminals. Barrier terminals accept up to 5.2 sq mm (10 AWG) wire or max width 9 mm (.375 in) spade lugs. Speakon in parallel with barrier strip for loop-through.
Environmental Specifications:	Mil-Std 810; IP-x3 per IEC529.
Dimensions (H x W x D):	637 x 422 x 504 mm (25.1 x 16.6 x 19.9 in)
Net Weight:	24.0 kg (53 lb)
Optional Accessories:	M10 x 35 mm forged shoulder eyebolts with washers U-Bracket MTU-2
ID'	

Bi-amp mode, with recommended active tuning.

JBL continually engages in research related to product improvement. Changes introduced into existing products without notice are an expression of that philosophy.

<sup>&</sup>lt;sup>2</sup>Resultant engineered acoustical response of crossover network and components.

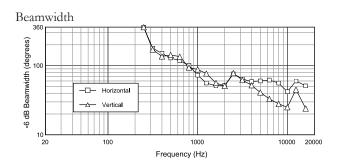
AES standard, one decade pink noise with 6 dB crest factor within device's operational band, free air. Standard AES 2 hr rating plus long term 100 hr rating are specified for low-frequency transducers.

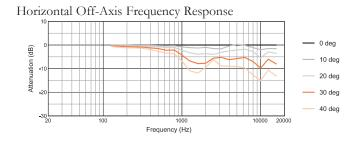
TEC standard, full bandwidth pink noise with 6 dB crest factor, 100 hours.

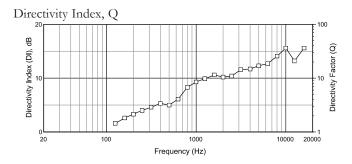
<sup>&</sup>lt;sup>5</sup>Calculated based on power rating and sensitivity, exclusive of power compression.

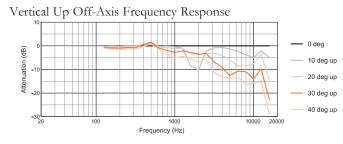
<sup>\*</sup>Anechoic sensitivity in free field, no additional sensitivity gain from boundary loading.

## AC2215/64 Compact 2-Way Loudspeaker with 1 x 15" LF







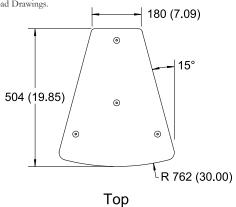


#### Dimensions

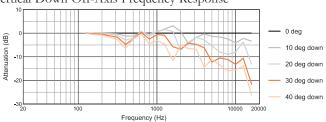
Dimensions in mm (in)

For more detailed dimensional information, refer to Application Data Sheet.

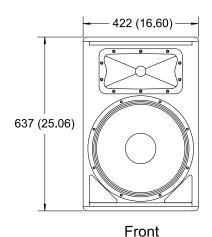
For AE & AE Compact Series WRC and WRX versions please visit the JBL Pro website at http://www.jblpro.com/www/products/installed-sound/ae-series#.V63kVfkrLIV to download Drawings.

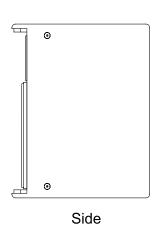


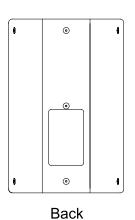
#### Vertical Down Off-Axis Frequency Response



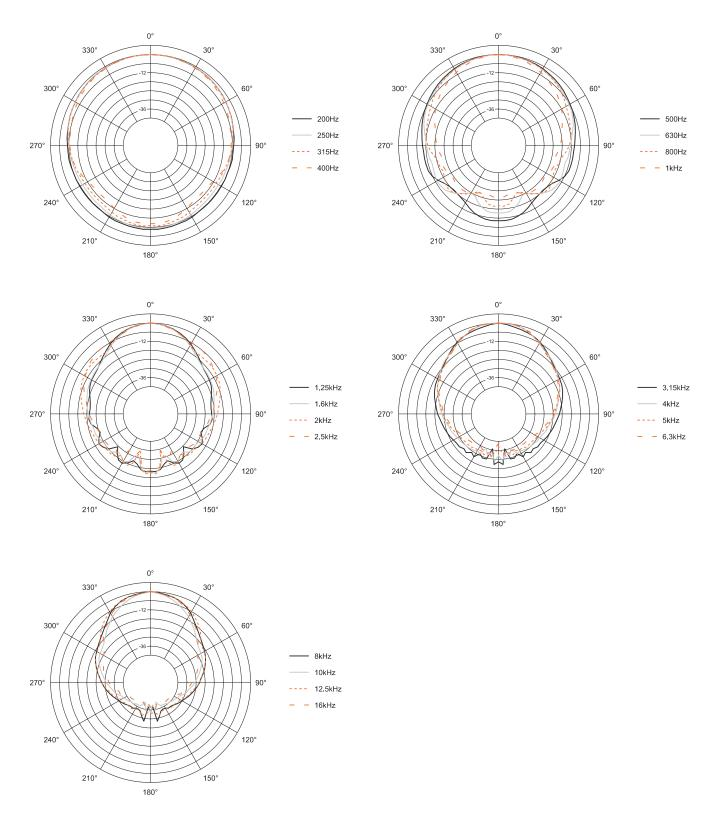
Measurements obtained in full passive crossover mode with no signal processing. Graphs are from unaltered measured data.





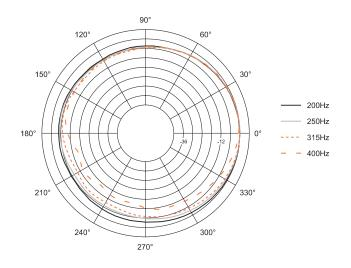


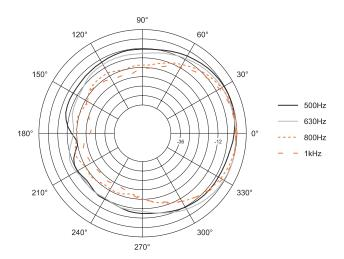
#### Horizontal 1/3 Octave Polars

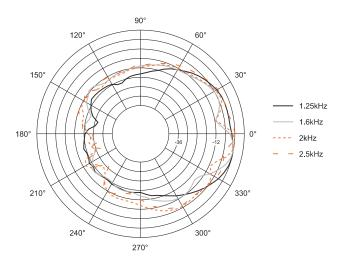


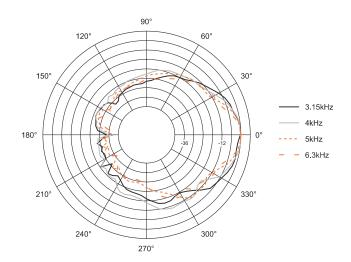
## AC2215/64 Compact 2-Way Loudspeaker with 1 x 15" LF

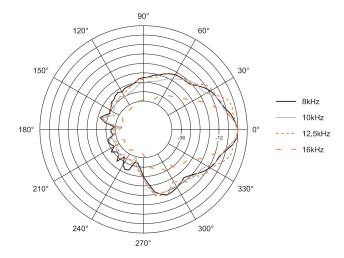
#### Vertical 1/3 Octave Polars













JBL Professional 8500 Balboa Boulevard, P.O. Box 2200 Northridge, California 91329 U.S.A.