Specifications

SE3DD Series		55SE3DD	49SE3DD	43SE3DD	
	Screen Size	55"	49"	43"	
PANEL	Panel Technology		IPS		
	Aspect Ratio		16:9		
	Native Resolution	1,920 × 1,080 (FHD)			
	Brightness	300 cd/m ²			
	Contrast Ratio	1,000:1 (Typ.)			
	Dynamic CR	500,000:1			
	Viewing Angle (H x V)	178 x 178			
	Response Time	12 ms (G to G BW), 9.0 ms (WOT)	12ms (G to G BW), 10.1 ms (WOT)	12ms (G to G BW), 9.4 ms (WOT)	
	Surface Treatment	Hard coating (3H), Anti-glare treatment of the front polarizer (Haze 1% (Typ.))			
	Guaranteed Operating Hours	16 Hrs			
	Orientation	Landscape & Portrait			
	Input	HDMI (2), Analog (RGB), Audio, USB			
CONNECTIVITY PHYSICAL SPECIFICATION	Output	External Speaker Out			
	External Control	RS232C (In/Out), RJ45, IR Receiver			
	Bezel Color	Black			
	Bezel Width	11.9 mm (T/R/L), 18 mm (B)			
	Monitor Dimension (W x H x D)	1,238 x 714.9 x 38.6 mm	1,102.2 x 638.5 x 38.6 mm	969.6 x 563.9 x 38.6 mm	
	Weight (Head)	17.1 kg	13.9 kg	9.6 kg	
	Monitor with Optional Stand & Speaker Dimensions (W x H x D)	1,238 x 773.4 x 219.6 mm	1,102.2 x 696.8 x 219.6 mm	969.6 x 622.2 x 193 mm	
	Weight (Head+Stand+Speaker)	19.9 kg	17.7 kg	12.6 kg	
	Carton Dimensions (W x H x D)	1,330 x 807 x 170 mm	1,197 x 760 x 166 mm	1,052 x 650 x 123 mm	
	Packed Weight	21.3 kg	17.0 kg	12.2 kg	
	VESA [™] Standard Mount Interface	300 x 300 mm	300 x 300 mm	200 x 200 mm	
SPECIAL FEATURES		Temperature Sensor, Tile Mode (Up to 15x15), Natural Mode@Tile Mode, DPM Select, DPM Wake Up, ISM Method, Energy Saving, Smart Energy Saving, USB Content Scheduling, Conformal Coating, SNMP Support, Wi-Fi Ready (Dongle), No Signal Image setting, Holiday Schedule/Local Time Auto Setting, Fail over, Wake on LAN			
ENVIRONMENTAL CONDITIONS	Operating Temperature Range	0 °C to 40 °C			
	Operating Humidity Range	10 % to 80 %			
	Power Supply	100-240V~, 50/60Hz			
POWER	Power Type	Built-In Power			
POWER CONSUMPTION	Тур.	80 W	65 W	55 W	
	Smart Energy Saving	55 W	50 W	45 W	
STANDARD (CERTIFICATION)	Safety	UL / cUL / CB / TUV / KC			
	EMC	FCC Class "A" / CE / KCC			
	ErP / Energy Star	Yes / Yes (Energy Star 7.0)			
MEDIA PLAYER	OPS Type Compatible	No			
COMPATIBILITY	External Media Player Attachable	Yes (MP500/MP700)			
SOFTWARE	Content Management Software	SuperSign W	SuperSign W	SuperSign W	
COMPATIBILITY	Control and Monitoring Software	SuperSign C	SuperSign C	SuperSign C	
	Basic	Remote Controller (include battery 2ea), Power Cord, QSG, RGB Cable, Regulation Book, IR Receiver			
ACCESSORIES	Optional	Speaker (SP-5000), Stand (ST-492T), Media Player (MP500/MP700), Wall Bracket (LSW350B), VESA Adapter (AM-B330S), Wi-Fi Dongle (AN-WF500),	Speaker (SP-5000), Stand (ST-492T), Media Player (MP500/MP700), Wall Bracket (LSW350B), VESA Adapter (AM-B330S), Wi-Fi Dongle (AN-WF500),	Speaker (SP-5000), Stand (ST-432T) Media Player (MP500/MP700), Wall Bracket (LSW230B), VESA Adapter (AM-B220S), Wi-Fi Dongle (AN-WF500),	
		Touch Overlay (KT-T550)	Touch Overlay (KT-T490)	Touch Overlay (KT-T430)	

Connectivity

SPEAKER OUT	6 RS232C IN	55SE3DD / 49SE3DD / 43SE3DD		
2 AUDIO IN	RS232C OUT			
3 LAN	8 HDMI 1			
4 RGB IN	9 HDMI 2			
S IR IN	10 USB			
		• • - - -		
	ורדו [.]	6 0 0 0 0		

Download LG Commercial Display Mobile App

Google Play S

Learn more www.lg.com/b2b You Tube youtube.com/c/LGECommercialDisplay

LG may make changes to specifications and product descriptions without notice. Copyright © 2017 LG Electronics Inc. All rights reserved. "LG Life's Good" is a registered trademark of LG Corp. The names of products and brands mentioned here may be the trademarks of their respective owners.





Key Features



USB Content

Management

USB Content Scheduling

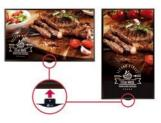
Play and schedule contents with a USB connection-no server connection required.

*Supported Content Type : Video (MPEG1/2/4, H.264), Audio (MP3, AC3, MPEG, AAC, HEAAC, LPCM), Image (JPEG, PNG, BMP)



Detachable Logo

Portrait mode allows the logo to be positioned in the desired setting.



Cable Management

The well-organized cable terminals in the back optimize available space.





Conformal Coating

Circuit board reliability is enhanced with conformal coating that protects against dust, iron powder, humidity and other harsh conditions.



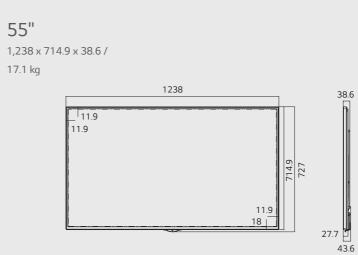
Simple Way to Manage Your Digital Signage

Standard Essential SE3DD Series



SE3DD Series • Edge LED • Brightness: 300 cd/m² • Bezel: T/L/R 11.9 mm, B 18.0 mm • Depth: 38.6 mm • Interface: HDMI (2), RGB, RJ45, IR, RS232C, USB

Dimension (unit : mm)

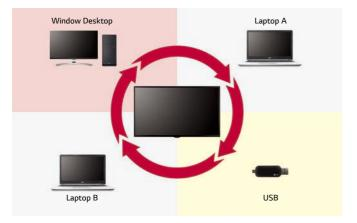


Other Features

Convenient Management

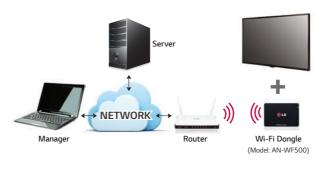
Enhanced Connectivity

Through its diverse interface, the signage lets you connect more than one device for optimal use.



Wi-Fi Support

SE3DD Series supports Wi-Fi USB dongle connection for convenient content distribution. And SNMP support ensures convenient network management.



* SNMP: Simple Network Management Protocol

Convenient Screen Mode

No Signal Image

In case a media player is disconnected, it is possible to play back the image preset by users using USB instead of the no signal image.

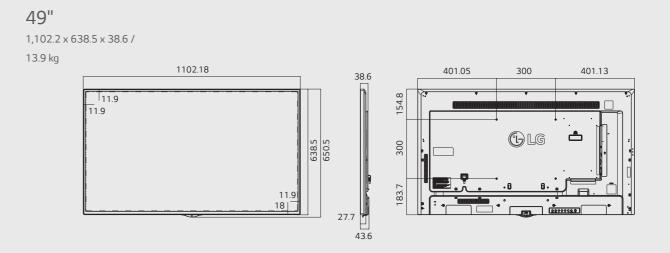


Scheduled Screen Wash*

Prevent residual images with the screen transition feature.



* Installation Menu > ISM Method



43"

969.6 x 563.9 x 38.6 / 9.6 kg



